

HOME FRAGRANCE







INFINITE FORMS OF ESSENCE	04
EXCLUSIVE LINES	05
ESSENTIAL LINES	28
INFINITE COLLARS & CLOSURES	39
DISCOVER BERLIN PACKAGING	41

INFINITE FORMS OF ESSENCE

Today, more than ever, room diffusers combine a functional appearance with specific aesthetic and communication needs. The value of packaging has become a fundamental and **strategic element** in brand recognition.

Berlin Packaging has responded to these changes by increasing its range two-fold. Its **Exclusive** range comprises a distinctive assortment of unique designs and original shapes, while its **Essential** range features popular and traditional designs. A solution for customers' every need. **A variety of designs and a unique quality of glass.**













GISELLE •





CAPACITY	(ml)
FINISH	(type)
WEIGHT	(gr)
DIMENSIONS	(mm)
HEIGHT	(mm)

100
ICONIC SMALL
200
Ø 73
72.8

20	JO
ICONIC I	MEDIUM
25	50
Ø	86
85	5.6





MARGOT BRIOLETTE





CAPACITY

FINISH

WEIGHT

(type)

(ml)

(gr)

DIMENSIONS

HEIGHT

(mm) (mm) 100

ICONIC SMALL

200

56.9 x 56.9

91.8

200

ICONIC MEDIUM

350

70 x 70

113.4





MARGOT BRIOLETTE CANDLE







CAPACITY	(ml)	
FINISH	(type)	
WEIGHT	(gr)	
DIMENSIONS	(mm)	
HEIGHT	(mm)	

-250 70.7 x 70.7 90

240





MARGOT CUBIC







CAPACITY

WEIGHT

(ml) (type)

(gr)

DIMENSIONS (mm)

HEIGHT (mm)

100

ICONIC SMALL

250

59 x 59

79.5

200

ICONIC MEDIUM

350

72.3 x 72.3

98.7





YVONNE SUPREME







CAPACITY (ml)**FINISH** (type) **WEIGHT** (gr)

DIMENSIONS HEIGHT

(mm) (mm)

100 ICONIC SMALL 200

48.4 x 48.4 101.5

200

ICONIC MEDIUM

350

60.3 x 60.3

129





EXCLUSIVE | 17

YVONNE








CAPACITY	
FINISH	
WEIGHT	
DIMENSIONS	

HEIGHT (mm)

(type) (gr) 100 ICONIC SMALL 200 59.3 x 59.3 78.5 200 ICONIC MEDIUM 350 73.2 x 73.2 97.4 500 ICONIC LARGE 650 95.5 x 95.5 125.6





INES •



CAPACITY	(ml)
FINISH	(type)
WEIGHT	(gr)
DIMENSIONS	(mm)
HEIGHT	(mm)

100
ICONIC SMALL
200
Ø 66.8
78.3

200
ICONIC MEDIUM
350
Ø 82.5
96.3

	500
IC	CONIC LARGE
	650
	Ø 106.3
	123.8












CAPACITY	(ml)	
FINISH	(type)	
WEIGHT	(gr)	
DIMENSIONS	(mm)	
HEIGHT	(mm)	

100
ICONIC SMALL
200
73.1×37
92.3

200
ICONIC MEDIUM
350
90 x 45.5
114.2

500
FVL10*
600
116.1 x 58.7
150

700	
FVL10	
800	
129 x 65.8	
163.8	





HERBALIST







CAPACITY	(ml)	
FINISH	(type)	
WEIGHT	(gr)	
DIMENSIONS	(mm)	
HEIGHT	(mm)	

100	
BP*	
150	
Ø 55.1	
96.3	

200	
BP*	
250	
Ø 68.4	
119	

250	
BP*	
250	
Ø 73.1	
119	

LOGAN An exclusive design with a heavy, stepped base creating a pedestal for the bottle and its contents. The diffuser is rounded and sophisticated in design, its neck and shoulders creating a play of full and empty space in perfect harmony with the shape of the base. The reflected forms are continued in the Logan candle. Unique packaging which creates a perfect match between bottle and candle, light and fragrance, for a precious and unique decorative item.



LOGAN •







CAPACITY	(1111)
FINISH	(type)
WEIGHT	(gr)
DIMENSIONS	(mm)
HEIGHT	(mm)

100
ICONIC SMALL
200
Ø 63.3
80.6

200	
ICONIC MEDIUM	
350	
Ø 78.1	
100.4	

500	
ICONIC LAF	RGE
620	
Ø 101.3	
128.8	

LOGAN GPI











CAPACITY (ml)		
FINISH	(type)	
WEIGHT	(gr)	
DIMENSIONS	(mm)	
HEIGHT	(mm)	

500	
GPI 410 / 28	
620	
Ø 102	
120.9	

500 FVL 10 600 Ø 78.5 196.5

LOGAN CANDLE



LOGAN JAR









CAPACITY	(ml)	260
FINISH	(type)	-
WEIGHT	(gr)	300
DIMENSIONS	(mm)	Ø 78.5
HEIGHT	(mm)	85

300			
-			
285			
Ø 79			
02			

212 T 66 DEEP 250 Ø 69.8 91



ESSENTIAL LINES

SIMPLY ON TREND





ESSENTIAL ROUND REFILL











CAPACITY	
FINISH	
WEIGHT	
DIMENSIONS	
HEIGHT	

(ml)	
(type)	
(gr)	
(mm)	
(mm)	

100
GPI 410 / 24
155
40,7
146,8

150	
GPI 410/24	
204	
45	
164,1	

200
GPI 410/2
285
53
166.3

ESSENTIAL ROUND CANDLE







CAPACITY	(ml)
FINISH	(type)
WEIGHT	(gr)
DIMENSIONS	(mm)
HEIGHT	(mm)

280
-
345
79
07

ELISE













(ml)	
(type)	
(gr)	
(mm)	
(mm)	

50
F8*
120
Ø 52.4
62.1

100	
F 4.7 *	
200	
Ø 64	
76.8	

200	
F 6.4*	
350	
Ø 79	
96.2	

500	
F 8.3 *	
600	
Ø 101	

AROMA ELISE



ELISE REVIVE















07 (1 7 (01 1 1	((((((((((((((((((((
FINISH	(type
WEIGHT	(gr)
IMENSIONS	(mm
HEIGHT	(mm

VITE / SCREW 175 Ø 66 72.5 200 6.4 BARTOP 350 Ø 79 96.2











CAPACITY	(ml)	50	250	50	50	100	200	250	500
FINISH	(type)	PP 22	PP 28	FEA 15	F8*	F 4.7 *	F 6.4*	F 10 *	F 8.3 *
WEIGHT	(gr)	125	400	108	122	190	350	400	750
DIMENSIONS	(mm)	47.2 × 47.2	72.4 × 72.4	46.2 × 46.2	47.2 × 47.2	56.2 x 56.2	70.8 × 70.8	72.4 × 72.4	93.5 x 93.5
HEIGHT	(mm)	66.4	116.8	55.7	61.5	77.8	95.5	110	127

*BARTOP PATENTED MODELS

LUZ MIKADO















LUZ SUPREME



CAPACITY	
FINISH	
WEIGHT	
DIMENSIONS	
HEIGHT	

(ml)	
(type)	
(gr)	
(mm)	
(mm)	

100	
F*	
174	
55.6 x 55.6	
77	

200
F*
326
70.8 x 70.8
95.5

50	100	100	200	500
PP 24	PP 24	F 13 *	F10*	F 8.3 *
119	237	240	400	750
42 x 42	54.7 x 54.7	54.7 x 54.7	68.2 x 68.2	83.1 x 83.
82.5	99.2	98	777	155

VECCHIA FARMACIA

FRASCA QUADRA











CAPACITY	
FINISH	
WEIGHT	
DIMENSIONS	
HEIGHT	

	ı
ml)	10
/pe)	BF
gr)	175
nm)	Ø 50
nm)	104

250	
BP*	
190	
Ø 67.5	
133	

50	100	250
PP 18	A*	A*
73	136	255
38 x 38	48.6 × 48.6	61 x 6
80	94	134.3

FLACONE TONDO **PENICILLINA ANTIBIOTICO** 250 ml | PP 28 500 ml | PP 28 A | Im 001 50 ml | A CAPACITY A * A * FINISH A * 240 WEIGHT 470 Ø 42.5 Ø 76.8 **DIMENSIONS** Ø 36 Ø 51.6 Ø 49 Ø 61.7 Ø 97.5 **HEIGHT** 114.4 217

DEEP JAR PLUS 58

DEEP JAR PLUS 82











CAPACITY	(m
FINISH	(typ
WEIGHT	(g
DIMENSIONS	(mr
HEIGHT	(mr

(ml)	
(type)	
(gr)	
(mm)	
(mm)	

67
T58 H14
100
Ø 60.2
43.8

130	
T58 H14	
105	
Ø 60.2	
66.6	

212
T58 H14
150
Ø 60.2

101.3

T82 H14
188
Ø 85.2
73.6

314

410	
T82 H14	
220	
Ø 85.4	

94.5

T82 H14 280 Ø 85.2 127.4

580

DEEP JAR EVOLUTION

DEEP JAR INNOVATION











CAPACITY
FINISH
WEIGHT
DIMENSIONS
HEIGHT

(ml)	
(type)	
(gr)	
(mm)	
(mm)	

225
T66 H14
160
Ø 69.3
77

327
T66 H 14
195
Ø 69.3
112.5

262	
T82 H14	
163	
Ø 86.2	
64.9	

460 T82 H14 230 Ø 86.2

107.5

Endless possibilities of personalized collars, closures and lids to complete our Exclusive or Essential lines.

COLLARS & OTHER CLOSURES



UNDERCAP | PLASTIC



OP | PLASTIC































DEEP JAR CLOSURES











OTHER WOOD LIDS









OTHER CLOSURES









OPPER | ALUMINIU







DISCOVER BERLIN PACKAGING



As **Hybrid Packaging Supplier®**, we pursue our sustainability vision from the very beginning, by **conceiving**, **designing**, **and branding our solutions** to optimize the balance between **maximum performance and minimal environmental impact**.

OUR SUSTAINABILITY PURPOSE

We believe the perfect package is about more than just protecting and preserving the product inside. It's about differentiating from the competition, standing out on the shelf and online, creating an effective and memorable user experience, and equally as important, protecting and preserving the environment for generations to come.

OUR SUSTAINABILITY VISION

At Berlin Packaging, we aim to be an industry-leading provider of sustainable packaging products and services.

OUR SUSTAINABILITY APPROACH: THE C.O.R.E. MODEL

Our sustainable packaging strategy revolves around three principles: circularity, optimization, and refill and reuse. By advancing innovation in these key areas, we develop industry-leading sustainable packaging solutions for our customers.



CIRCULARITY

- · Recyclability
- · Recycled content
- Strategic sourcing and stock solutions
- Material innovation and discovery



OPTIMIZATION

- Lightweighting
- Packaging and product efficiency
- · Value analysis / Value engineering
- · Local manufacturing



REUSE & REFILL

- In-house, on-the-go and in-store refill systems
- Reuse & refill system design and implementation



ENVIRONMENTAL SERVICES

- · Sustainability strategy roadmapping
- · Consumer and market insights
- · Quantitative assessments
- · Custom design & product innovation
- · Sustainability education and communications





SUSTAINABILITY EDUCATION & COMMUNICATION

We train our customers to capture and retain value, and help them write substantiated and quantifiable sustainability claims.



CUSTOM DESIGN & PRODUCT INNOVATION

We develop bespoke sustainable products with our in-house design engine Studio One Eleven, leveraging on our global network of partner.



QUANTITATIVE ASSESSMENTS

We measure and compare the environmental impact of packaging to guide decision-making, and we assess product recyclability criteria.



CONSUMER & MARKET INSIGHTS

We identify sustainability drivers and provide insights and update that drive changes.



SUSTAINABILITY & STRATEGY ROAD MAPPING

We support our customers in defining their product sustainability strategy and build comprehensive circularity roadmaps for their projects.

We are committed to leading the future of sustainable packaging. As a company, we are dedicated to driving positive impact for our people and our planet. Our ESG strategy focuses in fact on unpacking sustainability potential, whether it be within our own company, for our customers, or with our supplier network and partners.





the INNOVATION ENGINE of BERLIN PACKAGING

WHO WE ARE

We are a group of creative experts dedicated to sustain and strengthen Berlin Packaging as the one-stop-shop leader in the market. With over 60 professional designers, engineers and strategist across 8 locations in North America and EMEA, we come in when the level of innovation, complexity, and/or customization requires an out-of-the-box tailor-made approach to packaging.

WHAT WE DO

We create innovative design solutions working closely with all stakeholders involved, providing an advisory role from branding to final product creation that is offered to our customers as evidence of our commitment and partnership approach. The services we offer include:

- · Strategy & Insights
- Sustainability Consulting
- Brand & Graphic Design
- Product & Package Design

- Prototyping & Decoration
- Regulatory Guidance
- Engineering and Production Support

HOW WE DO IT

We deliver the most effective result to each of our customers. Our business model maximizes the value chain of the entire product creation. Our capabilities, size, and independence from any material or production process ensure us the freedom to always look for the best.







DELIVERING PRACTICAL CREATIVITY TO SERVE YOUR BRAND

CUSTOMIZING OUR EXCLUSIVE MODELS FOR YOUR BRAND

Our patented models offer room for personalization, making each product distinct without needing significant investment or extended timeframes. We specialize in embossing and debossing, elaborate pattern development, custom neck finishes, and base alterations. We allow our customers to test the market with one of our available, exclusive models and grow with them until they are ready to customize the bottle, supporting them in on-brand packaging realization.

PIONEERING COMPLEX 3D DEVELOPMENT AND ENGINEERING

Often brands have a design vision that pushes convention and tests the boundaries of what is possible. We assist by leveraging our engineering skills and industry knowledge to bring these concepts to life. Our diverse design team and deep industrial process understanding help clients launch disruptive packaging innovations

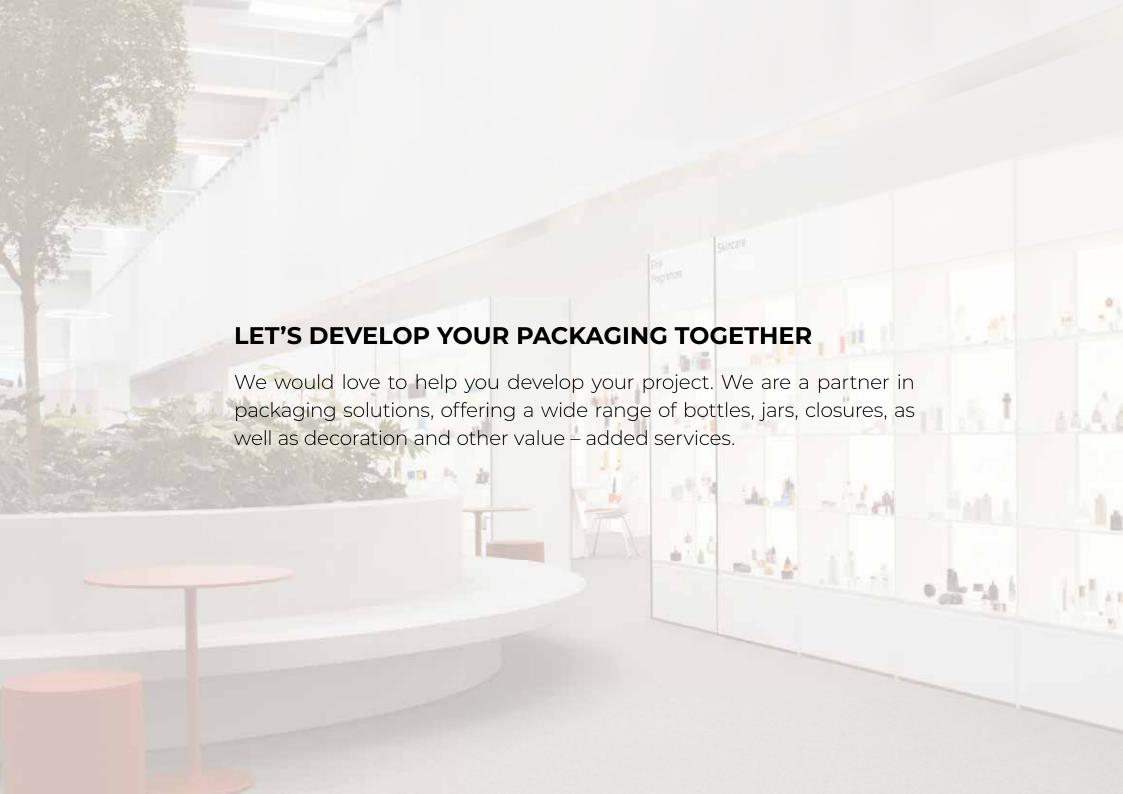
FROM SCRATCH CREATIVITY

We collaborate with clients to design entirely new packaging, beginning with a market insights and project goals. We transform concepts into reality through creative exploration, 3D modeling, prototyping, and production using cutting-edge technology. Our expertise extends to customized closures and complementary packaging components, reflecting our dedication to crafting outstanding packaging in true partnership with clients.









BERLIN PACKAGING: OUR COMPANY AROUND THE WORLD

With 100+ years in the packaging industry and a global network of suppliers and warehouses, we provide amazing packaging to customers.



berlinpackaging.eu

